




XLT Double Cab 4x4. Lightning Blue. ¹Available feature. ²When properly configured. Passenger and cargo capacity limited by weight and weight distribution. ³3.2L diesel engine. ⁴Single Cab is 12.0 m. Vehicles throughout this publication may be shown with optional and aftermarket upfit equipment and without standard antenna.





WILDTRAK Double Cab. Saber. Ebony Journey Grain Leather Trim. Available equipment. Screen display varies by market. ¹Available feature.





[2.2L DIESEL ENGINES]

HIGH- AND LOW-OUTPUT ENGINES

No matter what you're tasked to move, both diesel engines offer plenty of horsepower and torque capable of hauling you and your stuff.

LOW-OUTPUT 5-speed manual transmission Available on COMMERCIAL

HIGH-OUTPUT 6-speed automatic transmission Available on XLS, XLT

6-speed manual transmission Available on XL, XLS, XLT



[3.2L DIESEL ENGINES]

A TRUE WORKHORSE

When work or playtime requires more capable power to haul your entire crew – plus gear – the 3.2L cranks out an impressive amount of torque to power you through.

6-speed automatic transmissionAvailable on XLT
Standard on LIMITED, WILDTRAK

6-speed manual transmission Available on XLT



XLT Double Cab 4x4. Lightning Blue. Available equipment.





WILDTRAK Double Cab 4x4. Frozen White. Available equipment shown. 1Available feature. 2Figure is for LIMITED and WILDTRAK 4x4 models.










ENGINE

START STOP



NEVER REALLY OFF-THE-GRID.

This vibrant 8" touchscreen is the command center of SYNC® 3 voice-activated technology, 1.2 which integrates your paired mobile phone with Ford Ranger. Make calls. Send and receive text messages. And so much more. Just swipe left or right, or use simple voice commands, to help ensure that your life doesn't miss a beat.



androidauto

SPEAK AND SYNC LISTENS

With your voice and your choice of display. SYNC 3 voice-activated technology^{1,2} connects your tech with your Ranger, and puts you smartly in control with simple voice commands, or a quick tap or swipe of its standard 8" touchscreen. SYNC AppLink^{®3} gives you voice control of compatible mobile apps, too. Rather see your phone's familiar interface⁴ on the big screen? Take your pick.



MAP YOUR ROUTE

Voice-activated navigation^{1,2,5} delivers turn-by-turn directions and vivid 3-D maps on the SYNC 3 touchscreen. Pinch-to-zoom capability allows for a closer look.

'Available feature. 2Don't drive while distracted. Use voice-operated systems when possible; don't use handheld devices while driving. Some features may be locked out while the vehicle is in gear. Not all features are compatible with all phones. Functionality varies by market. 3Certain restrictions, 3rd-party terms and data rates may apply. See your Ford Dealer for details. Commands may vary by phone and AppLink software. 4Requires phone with active data service and compatible software. SYNC does not control 3rd-party products while in use. 3rd parties are solely responsible for their respective functionality. 5Availability varies by market.

Android Auto, Waze and logos are trademarks of Google Inc. Apple CarPlay is a trademark of Apple Inc., registered in the U.S. and other countries.



ON-ROAD ASSISTANCE Ford Ranger is equipped with the latest driver-assist technology, which is always looking out for you as you traverse the concrete jungle. Like Adaptive Cruise Control^{1,2} that can maintain a safe distance, Assisted Parallel Parking^{1,2} to help you park, and a Rear View Camera¹ that shows you what's behind Ranger. So you can park it, and get on with the fun. RANGER





WILDTRAK Double Cab 4x4. Saber. Available equipment. ¹Available feature. ²Driver-assist features are supplemental and do not replace the driver's attention, judgment and need to control the vehicle.

READY WITH AN ASSIST?



RAIN-SENSING WINDSHIELD WIPERS

can be set to automatically help keep the view out of your windshield clear.

Standard on XLS, XLT, LIMITED, WILDTRAK



ADAPTIVE SPEED CONTROL

This next-level cruise control system helps you keep pace on your journey and can slow down or stop your vehicle if the traffic ahead has slowed or stopped. When things clear, you'll resume your set speed. Lane Centering² helps keep Ranger between the lines.

Standard on WILDTRAK



REVERSE SENSING SYSTEM

Sensors in the rear bumper send audible alerts to warn you if you're getting too close to an object. The closer you get, the more rapid they become. And if it detects that you are in range of an object, you'll hear a solid tone.

Standard on XLT, XLS, LIMITED, WILDTRAK Optional on COMMERCIAL (LHD)



REAR VIEW CAMERA

Backing up requires a little multitasking. Our Rear View Camera helps by providing a great view of what's behind your vehicle. A washer helps keep it free of debris (like dirt or snow), helping you navigate Reverse clearly and with more confidence.

Standard on XLS, XLT, LIMITED, WILDTRAK Optional on COMMERCIAL (LHD)




ASSISTED PARALLEL PARKING

Parallel parking can now be automatic. Simply push a button and sensors can locate a suitable space. The system will then automatically steer you in, while you operate the accelerator, brake and gears.

Standard on LIMITED, WILDTRAK (LHD)





FREEDOM OF CHOICE.

Regular Cab is the perfect choice if your main priority is having a generous load-carrying capacity, and you only need seating for 3. That just means you have more exterior cargo capacity with a 2,317-mm-long bed. So what would normally require two trips may now just take one.


With comfortable seating for up to 5 adults, Double Cab offers the most car-like ownership experience of all the Ranger body styles. And with a 1,549-mm-long cargo box, it is equally accommodating whether you're hard at work or enjoying time off with friends and family.

COMMERCIAL Regular Cab 4x2. Moondust Silver. WILDTRAK Double Cab 4x4. Moondust Silver. Available equipment.

AVAILABLE BODY STYLES

| Series | Regular Cab | Double Cab |
|------------|-------------|------------|
| COMMERCIAL | • | • |
| XL | | • |
| XLS | | • |
| XLT | | • |
| LIMITED | | • |
| WILDTRAK | | • |





DIMENSIONS

| | Regular Cab | Double Cab |
|-----------------------------|----------------|-------------|
| Drivetrain | 4x2 | 4x2/4x4 |
| Cab (persons) | 2,3 | 5 |
| Cargo box | | |
| volume (cu m) | 1.8 | 1.18 |
| Gross payload capacity (kg) | Up to 1,052 | Up to 1,043 |
| CARGO BOX (mm) | | |
| Height | 511 | 511 |
| Width | 1,560 | 1,560 |
| Width (between wheel wells) | 1,139 | 1,139 |
| Length | 2,317 | 1,549 |
| INTERIOR (Front/Rear) (mm) | | |
| Head room | 1,024 | 1,022/975 |
| Leg room | 1,058 | 1,058/902 |
| Shoulderroom | 1,437 | 975/1,430 |
| EXTERIOR (mm) | | |
| Height | 1,703 | 1,851 |
| Width | 1,860 | 1,860 |
| Length | 5,354 | 5,354 |
| Wheelbase | 3,220 | 3,220 |
| Ground clearance | 135 | 237 |

Ford Genuine Parts & Service. Keep your vehicle in optimum operating condition with scheduled maintenance service. Ford and Lincoln Dealership technicians know your vehicle inside and out. They are continuously trained by Ford Motor Company and the parts they use are specifically designed for your vehicle. ☐ See your dealer for limited warranty information on Ford Original Accessories. Ford Licensed Accessories (FLA) are warranted by the accessory manufacturer's warranty. FLA are designed and developed by the accessory manufacturer and have not been designed or tested to Ford Motor Company engineering requirements. Contact your Ford Dealer for details and/or a copy of all limited warranties.

Vehicles may be shown with optional equipment which may or may not be available in your market. Features may be offered only in combination with other options or subject to additional ordering requirements/ limitations. Dimensions shown may vary due to optional features and/or production variability. Information is provided on an "as is" basis and could include technical, typographical or other errors. Ford makes no warranties, representations, or guarantees of any kind, express or implied, including but not limited to, accuracy, currency, or completeness, the operation of the information, materials, content, availability, and products. Ford reserves the right to change product specifications, pricing and equipment at any time without incurring obligations. Your Ford or Lincoln Dealer is the best source of the most up-to-date information on Ford and Lincoln vehicles.

©2019 Ford Motor Company









PUTS THE WILD IN WILDERNESS.

When the call of the wild beckons, count on Ranger WILDTRAK to answer with confident enthusiasm. Constructed of a heavy-duty body and frame, fastened with 18" all-terrain wheels and tires — plus a 4x4 drivetrain with electronic shift-on-the-fly mated to a potent 197-hp 3.2L diesel engine — WILDTRAK will give you all the confidence you need to take it off the asphalt. And available SYNC® 3 Navigation will help get you anywhere there are paved roads — but you're on your own after that. Best yet, you can do it while driving in total comfort, courtesy of leather-trimmed seats with 8-way driver's seat adjustment.

ADAPTIVE SPEED CONTROL

ACCENT-COLOR GRILLE AND DOOR HANDLES

SECURITY GROUP 5 INCLUDES
INTELLIGENT ACCESS WITH PUSH-BUTTON START
AND 2 KEY FOBS

Double Cab 4x4. Saber. Ebony Journey Grain Leather Trim. Available equipment.



WILDTRAK

INCLUDES SELECT XLT FEATURES. PLUS:

MECHANICAL

4x4 drivetrain with electronic shift-on-the-fly

SEATING

Front Seat Pack 51: includes 8-way manual driver's seat with seat back map pocket, front-seat side airbags¹ and Belt-Minder®

Rear Seat Pack 11

INTERIOR

ICE Pack 77: includes AM/FM stereo with SYNC® 3, 8" touchscreen, high-series cluster, 2 USB ports and 6 speakers

EXTERIOR

Accent-color grille and door handles

Adaptive speed control

Assisted Parallel Parking (LHD)

Painted front fender gills and accent-color steel step rear bumper

Functional Upgrade Pack 20: includes pickup box side rails, cab rollover bar, Cargo Management System, less load rest, and roll-top tonneau cover

SAFETY & SECURITY

Safety Pack 7: includes heavy-duty body construction, driver's knee airbag,! light frame, front-passenger airbag disable light, and Electronic Stability Control (ESC) (LHD)

Safety Pack 16: includes heavy-duty body construction, low-speed crash foam in bumper, driver and front-passenger front airbags, driver's knee airbag, heavy frame, front-passenger airbag disable light, and Electronic Stability Control (ESC) (RHD)

Security Group 5: includes Intelligent Access with push-button start and 2 key fobs

AVAILABLE PACKAGE:

ICE Pack 104: includes AM/FM stereo with SYNC 3, Navigation, 8" touchscreen, high-series cluster, 2 USB ports and 6 speakers (RHD)



18" 6x2-Spoke Aluminum Standard

EBONY JOURNEY GRAIN LEATHER

FROZEN WHITE (NOT AVAILABLE ON LHD)

MOONDUST SILVER

SABER²

SEA GREY²

ABSOLUTE BLACK

POWERTRAIN

3.2L I-5 DIESEL

197 max. hp 347 lb.-ft. of max. torque

6-speed automatic transmission

Restrictions may apply. See your dealer for details. Colors are representative only. See your dealer for actual paint/trim options.
¹Always wear your safety belt and follow airbag warning label instructions.
²Metallic.

